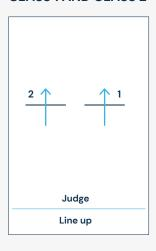
# Set Shows.

For Class 1 (Working Pony), Class 2 (Working Horse) and Pony Club Classes: 10 (Leading Rein Pony), 11 (First Ridden) and 12 (Open Horse or Pony), there will be a set show.

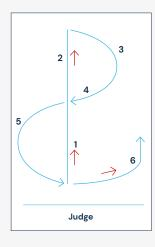
### **CLASS 1 AND CLASS 2**



Come out of line and halt in front of the judge, once they have acknowledged you and told you to move off:-

- 1. Set off on right rein in trot
- 2. Change rein in trot pick up canter left
- 3. Jump fence 1 away from judge
- 4. Change rein
- **5.** Canter right and jump fence 2 again away from the judge
- Canter to trot keeping on right rein and halt salute in an appropriate place and trot back into line.

### CLASS 10



- 1. Walk away from judge
- 2. Pick up trot and track right
- 3. Change rein in trot
- 4. Walk the halt on centre line
- 5. Proceed in trot and track leftgo in front of judge
- **6.** Gradually come back to walk and halt approximately half way down the area. Salute the judge

## Total possible score 100; split as below

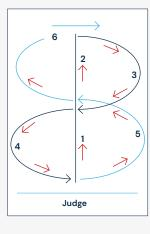
Fence 1 (for jump & way of going)	10
Fence 2 (for jump & way of going)	10
Style	40
Conformation	40

#### **Faults**

Refusal = 0 points

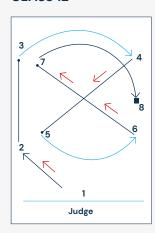
Knock down = 5 points deducted for the jump

### CLASS 11




- 1. Walk away from judge
- 2. Pick up trot and track right
- 3. Change rein in trot
- 4. Pick up canter
- **5.** Change rein simple change of leg through trot
- **6.** Come back to trot, walk and then halt and salute the judge

### CLASS 12



- 1. Stand for judge, then walk to the track on the right rein
- 2. Trot to first corner
- 3. Pick up canter right
- **4.** Canter across the diagonal with simple change of leg through trot no more than 5 strides.
- **5.** Canter left passing in front of the judge
- **6.** Change rein showing some lengthened strides across the diagonal
- **7.** Gradually back to trot towards the judge, slowing to walk.
- 8. Halt and salute.



07973 791 168

info@absolutelygenuine.com

Image credit: 1st Class, T Meeks, SMR Photography